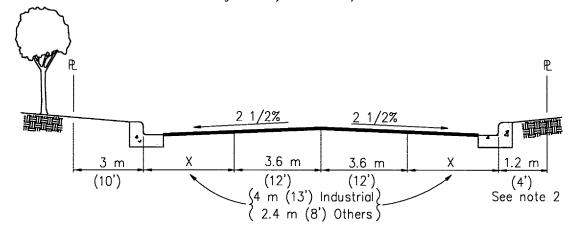


X = 2.4 m (8') for minor roads X = 3 m (10') for collector roads

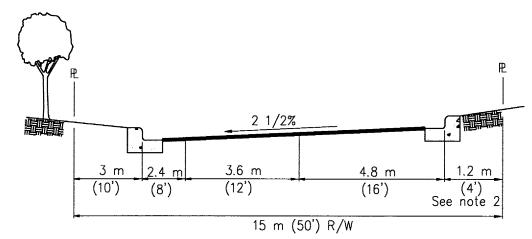
MINOR & COLLECTOR ROADS

(Commercial, multiple dwellings and single family residences)



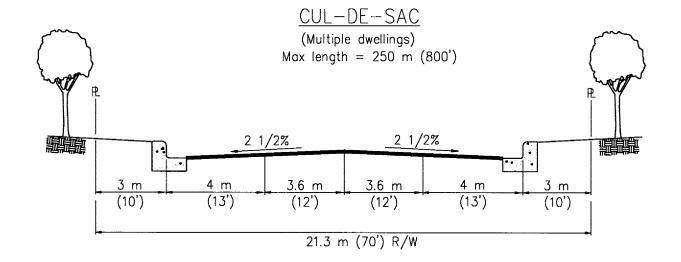
FRONTAGE ROAD

(Industrial, commercial and multiple dwellings)



FRONTAGE ROAD (Single family residences)

Provide median openings at 60 m (200') intervals 2 1/2% 2 1/2% 3 m 2.4 m 3.6 m 3.6 m 2.4 m 3 m (10') (8) (10') (12')Optional median (8') (12')



INDUSTRIAL ROAD

NOTES:

- 1. Refer to other standard details for border area layout, structural section, curb, gutter, sidewalk, street lights and utility locations.
- 2. Greater than 1.2 m (4') if bus stop facility or landscaping is required.
- 3. All collector roads are shown in County Road Book.
- 4. Structural section: Design approved by Road Commissioner based on developer—furnished TI and R—value, or structural section shall be supplied by Road Commissioner.
- 5. Border street trees and landscaping to be placed outside of R/W unless approved by the Road Commissioner.
- 6. See note A.5 in Notes section (page I).



